

LP-GPX-05-N Series L1, L2 & L3 GPS Protector

- Bidirectional Filter Based Design
 - Outstanding IL/RL Characteristics
 - DC Blocked RF path for Superior Performance
- Solid State DC Path Protection Circuit
- Fully Weatherized Housing



Lightning and Surge Protection for The 21st CenturyTM


The LP-GPX-05-N high performance series is an exceptional DC pass design for protection of GPS receivers requiring up to 5Vdc power to be supplied on the center pin.

While the RF path is DC blocked, the biased DC voltage protection circuit uses Solid State protection technology to provide unsurpassed surge performance. The LP-GPX-05-N series offers outstanding Insertion Loss and Return Loss characteristics over the 1000-2000MHz band, making it suitable for protection of commercial and military GPS, as well as other applications in this band.

Unlike competitive protectors, the white bronze plated construction of the LP-GPX-05-N series eliminates potential galvanic corrosion issues and provides long life in hostile environments. The fully weatherized housing is sealed to IP65 allowing for outdoor as well as indoor installation.

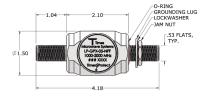
LP-GPX-05-N Series:

- LP-GPX-05-NFF
 N Female connectors on surge and protected sides bidirectional
- LP-GPX-05-NFM
 N Male connector on one side & N Female connector on the other side - bidirectional



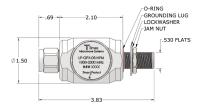


Times-Protect®





 LP-GPX-05-NFF 1000 - 2000MHz N Type F/F





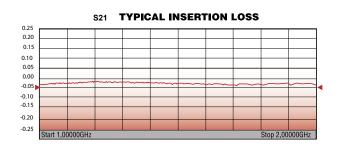
LP-GPX-05-NFM
 1000 - 2000MHz N Type F/M

| Electrical Specifications | | | | |
|---|-----------------|---|--------------|--|
| Impedance | | 50 Ω | | |
| Frequency Range | | 1000 - 2000 MHz | | |
| VSWR/ Return Loss | | 1.2:1 / <-20dB | | |
| Insertion Loss | | < 0.1dB | | |
| Average Power | | 50W | | |
| Maximum Surge Current | | 10kA multiple (1.2x50/8x20µs wave-form) | | |
| Turn on-Voltage | | 6Vdc | | |
| Residual Pulse Voltage | | < 12V (6kV/3kA 1.2x50/8x20µs wave-form) | | |
| Energy Throughput | | < 110μJ | | |
| Protection Circuit | | DC Blocked RF Path/Solid State DC Pass | | |
| Mechanical / Environmental Specifications | | | | |
| Temp Range Storage/Op | erating | -40°C - +85°C | | |
| Weatherization | | IEC 60529 IP65 | | |
| Thermal Shock | | US MIL-STD 202, Meth.107,Cond.B | | |
| Vibration | | US MIL-STD 202, Meth.204,Cond.B | | |
| Shock | | US MIL-STD 202, Meth.213,Cond.I | | |
| RoHS Compliant | | Yes | | |
| Mating Life Cycle | | > 500 | | |
| Recommended Coupling Nut Torque | | 7 - 10 in-lb | | |
| Material Specifications | | | | |
| Component | Ma | terial | Plating | |
| Body | Aluminum | | White Bronze | |
| Connector Housing | Brass | | White Bronze | |
| Inner Conductor Male | Brass | | Silver | |
| Inner Conductor Female | Phosphor Bronze | | Silver | |
| Coupling Nut | Brass | | White Bronze | |
| Insulator | PTFE | | | |

Silicone Rubber

^{*}All dimensions shown in inches







World Headquarters: 358 Hall Avenue, Wallingford, CT 06492 • Tel: 203-949-8400, 1-800-867-2629 • Fax: 203-949-8423 International Sales: 4 School Brae, Dysart, Kirkcaldy, Fife, Scotland KY1 2XB UK • Tel: +44(0)1592655428 China Sales: No. 318 Yuan Shan Road, Shanghai 201108 China • Tel: 86-21-51761234 • Fax: 86-21-64424098 www.timesmicrowave.com

0-Ring



LP-GPX-05-S Series L1, L2 & L3 GPS Protector

- Bidirectional Filter Based Design
 - Outstanding IL/RL Characteristics
 - DC Blocked RF path for Superior Performance
- Solid State DC Path Protection Circuit
- Fully Weatherized Housing



Lightning and Surge Protection for The 21st CenturyTM


The LP-GPX-05-S high performance series is an exceptional DC pass design for protection of GPS receivers requiring up to 5Vdc power to be supplied on the center pin.

While the RF path is DC blocked, the biased DC voltage protection circuit uses Solid State protection technology to provide unsurpassed surge performance. The LP-GPX-05-S series offers outstanding Insertion Loss and Return Loss characteristics over the 1000-2000MHz band, making it suitable for protection of commercial and military GPS, as well as other applications in this band.

Unlike competitive protectors, the white bronze plated construction of the LP-GPX-05-S series eliminates potential galvanic corrosion issues and provides long life in hostile environments. The fully weatherized housing is sealed to IP65 allowing for outdoor as well as indoor installation.

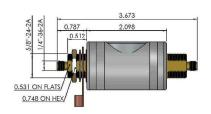
LP-GPX-05-S Series:

- LP-GPX-05-SFF SMA Female connectors on surge and protected sides bidirectional
- LP-GPX-05-SFM SMA Male connector on one side & SMA Female connector on the other side - bidirectional



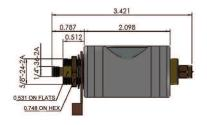


Times-Protect®





• LP-GPX-05-SFF 1000 - 2000MHz SMA Type F/F





LP-GPX-05-SFM
 1000 - 2000MHz SMA Type F/M

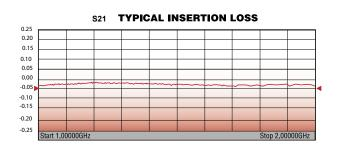
| Electrical Specifications | | |
|---|---|--|
| Impedance | 50 Ω | |
| Frequency Range | 1000 - 2000 MHz | |
| VSWR/ Return Loss | 1.2:1 / <-20dB | |
| Insertion Loss | < 0.1dB | |
| Average Power | 50W | |
| Maximum Surge Current | 10kA multiple (1.2x50/8x20µs wave-form) | |
| Turn on-Voltage | 6Vdc | |
| Residual Pulse Voltage | < 12V (6kV/3kA 1.2x50/8x20µs wave-form) | |
| Energy Throughput | < 110µJ | |
| Protection Circuit | DC Blocked RF Path/Solid State DC Pass | |
| Mechanical / Environmental Specifications | | |

| Mechanical / Environmental Specifications | | |
|---|---------------------------------|--|
| Temp Range Storage/Operating | -40°C - +85°C | |
| Weatherization | IEC 60529 IP65 | |
| Thermal Shock | US MIL-STD 202, Meth.107,Cond.B | |
| Vibration | US MIL-STD 202, Meth.204,Cond.B | |
| Shock | US MIL-STD 202, Meth.213,Cond.I | |
| RoHS Compliant | Yes | |
| Mating Life Cycle | > 500 | |
| Recommended Coupling Nut Torque | 3 - 5 in-lb | |

| Material Specifications | | | |
|-------------------------|-----------------|--------------|--|
| Component | Material | Plating | |
| Body | Aluminum | White Bronze | |
| Connector Housing | Brass | White Bronze | |
| Inner Conductor Male | Brass | Silver | |
| Inner Conductor Female | Phosphor Bronze | Silver | |
| Coupling Nut | Brass | White Bronze | |
| Insulator | PTFE | | |
| 0-Ring | Silicone Rubber | | |

^{*}All dimensions shown in inches







World Headquarters: 358 Hall Avenue, Wallingford, CT 06492 • Tel: 203-949-8400, 1-800-867-2629 • Fax: 203-949-8423 International Sales: 4 School Brae, Dysart, Kirkcaldy, Fife, Scotland KY1 2XB UK • Tel: +44(0)1592655428 China Sales: No. 318 Yuan Shan Road, Shanghai 201108 China • Tel: 86-21-51761234 • Fax: 86-21-64424098 www.timesmicrowave.com



LP-GPX-05-T Series L1, L2 & L3 GPS Protector

- Bidirectional Filter Based Design
 - Outstanding IL/RL Characteristics
 - DC Blocked RF path for Superior Performance
- Solid State DC Path Protection Circuit
- Fully Weatherized Housing



Lightning and Surge Protection for The 21st CenturyTM


The LP-GPX-05-T high performance series is an exceptional DC pass design for protection of GPS receivers requiring up to 5Vdc power to be supplied on the center pin.

While the RF path is DC blocked, the biased DC voltage protection circuit uses Solid State protection technology to provide unsurpassed surge performance. The LP-GPX-05-T series offers outstanding Insertion Loss and Return Loss characteristics over the 1000-2000MHz band, making it suitable for protection of commercial and military GPS, as well as other applications in this band.

Unlike competitive protectors, the white bronze plated construction of the LP-GPX-05-T series eliminates potential galvanic corrosion issues and provides long life in hostile environments. The fully weatherized housing is sealed to IP65 allowing for outdoor as well as indoor installation.

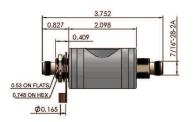
LP-GPX-05-T Series:

- LP-GPX-05-TFF TNC Female connectors on surge and protected sides bidirectional
- LP-GPX-05-TFM TNC Male connector on one side & TNC Female connector on the other side - bidirectional



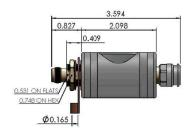


Times-Protect®





• LP-GPX-05-TFF 1000 - 2000MHz TNC Type F/F





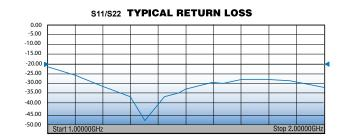
LP-GPX-05-TFM
 1000 - 2000MHz TNC Type F/M

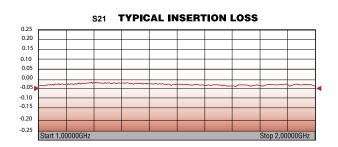
| Electrical Specifications | | | |
|---|---|--|--|
| Impedance | 50 Ω | | |
| Frequency Range | 1000 - 2000 MHz | | |
| VSWR/ Return Loss | 1.2:1 / <-20dB | | |
| Insertion Loss | < 0.1dB | | |
| Average Power | 50W | | |
| Maximum Surge Current | 10kA multiple (1.2x50/8x20µs wave-form) | | |
| Turn on-Voltage | 6Vdc | | |
| Residual Pulse Voltage | < 12V (6kV/3kA 1.2x50/8x20µs wave-form) | | |
| Energy Throughput | < 110μJ | | |
| Protection Circuit | DC Blocked RF Path/Solid State DC Pass | | |
| Mechanical / Environmental Specifications | | | |

| Mechanical / Environmental Specifications | | | |
|---|---------------------------------|--|--|
| Temp Range Storage/Operating | -40°C - +85°C | | |
| Weatherization | IEC 60529 IP65 | | |
| Thermal Shock | US MIL-STD 202, Meth.107,Cond.B | | |
| Vibration | US MIL-STD 202, Meth.204,Cond.B | | |
| Shock | US MIL-STD 202, Meth.213,Cond.I | | |
| RoHS Compliant | Yes | | |
| Mating Life Cycle | > 500 | | |
| Recommended Coupling Nut Torque | 4 - 6 in-lb | | |

| Material Specifications | | | |
|-------------------------|-----------------|--------------|--|
| Component | Material | Plating | |
| Body | Aluminum | White Bronze | |
| Connector Housing | Brass | White Bronze | |
| Inner Conductor Male | Brass | Silver | |
| Inner Conductor Female | Phosphor Bronze | Silver | |
| Coupling Nut | Brass | White Bronze | |
| Insulator | PTFE | | |
| 0-Ring | Silicone Rubber | | |

^{*}All dimensions shown in inches







World Headquarters: 358 Hall Avenue, Wallingford, CT 06492 • Tel: 203-949-8400, 1-800-867-2629 • Fax: 203-949-8423 International Sales: 4 School Brae, Dysart, Kirkcaldy, Fife, Scotland KY1 2XB UK • Tel: +44(0)1592655428 China Sales: No. 318 Yuan Shan Road, Shanghai 201108 China • Tel: 86-21-51761234 • Fax: 86-21-64424098 www.timesmicrowave.com