

Clarity[™] Series 18, 26.5, and 40 GHz Test Cables

Clarity

Applications :

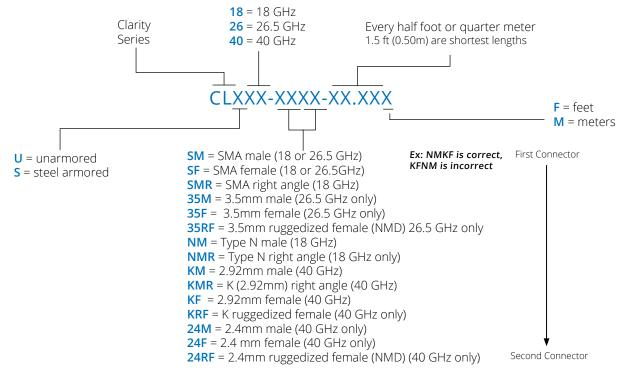
- Research & Development Labs
- VNA Test Port Extension cables
- Scalar Analyzers
- High Volume Production Test
- System Level RF Connection
- Test Rack Interconnect
- Bench or Portable Test Equipment
- Antenna Ranges
- Anechoic Chambers
- RF Module Testing

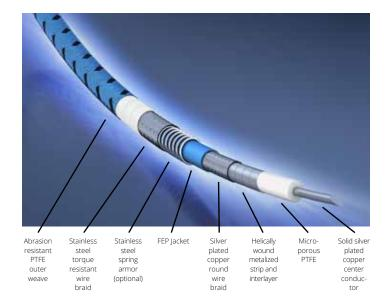
When everything is important, Times new Clarity[™] Series is the clear choice. Industry-leading performance, unparalleled value, and stock to 4-week lead times.

- Broad Frequency Response
- Ruggedness & Durability
- Wide Temperature RangeCrush & Kink Resistance
- Crush & Kink Resistance

Ordering Information:

- Torque Resistance
- Connector retention
- Low Attenuation
- RF stability with flexure
- Consistency
- Reliability
- Flexibility
- Ergonomics
- Aesthetics
- Lead Time
- Cost of ownership





Super-sharp stainless steel SureGrip™ knurled coupling nut Unique, elliptical-shaped, Sure-Grip™ injected molded strain relief (Armored version only)

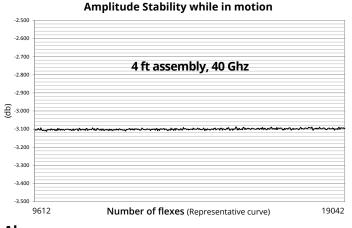


Mechanical Specifications							
Dimensions						mm	
Armored Diameter: armor/strain relief			0.29	0.50 7.95 / 12.70		5 / 12.70	
Unarmored Diameter: cable/strain relief			0.190/	0.425	.425 5.5 / 10.8		
Min bend radius, armored (max flex life)			1.5	(3.0)	38 (76)		
Min bend radius, unarmored (max flex life)			1.0	(2.0)	0) 25 (50)		
Flex Life ¹ (unarmored/armored)			25,000 / 50,000				
Crushing (armored version)			200 lbs/lin.in.				
Mating life cycle ²			5000				
Electrical Specifications							
Impedance	50 ohms						
Velocity of Propagation	78%						
Shielding Effectiveness	> 100 db						
Capacitance	26pf/ft (85pf/m)						
VSWR (maximum)		1	8 GHz	26.5 GH	łz	40 GHz	
		1	.20:1	1.25:1		1.35:1 ³	
Phase Stability (degrees)*	typical	+	-/- 1.0	+/- 1.5)	+/- 2.0	
Amplitude Stability (db)*	typical	+,	/- 0.02	+/- 0.03	5	+/- 0.04	
Attenuation, max @ 77°F (25°C)	db/100 ft		51	63		82	
	(db/100 m)		(167)	(206)		(269)	
Cable Power Handling (Cable Only)							
@77°F (25°C) sea level, watts (max)			18	15		13	

1 As tested using Times' flex testing methods. 4ft long cable. Longer cables can have more total instability. Assumes test equipment is calibrated every 8 hours. New cables can have a break in period of several hundred flexes before optimum stability occurs. Contact your Times representative or the factory for a copy of this test procedure and/or actual test results.

2 SMA and Type N male only. Achieving or extending mating life requires the strict use of a calibrated torque wrench at all times and careful, deliberate mating so as not to damage center contacts. Inspect and clean all interfaces frequently and check that mating interfaces are within IEEE 287 connector standards. Failure to do so may void warrantee.

3 1.40.1 for 2.92mm right angle



Always :


- · Inspect interfaces before every mate. Clean frequently
- Gently start the coupling nut. Fully thread & tighten w/ fingers first
- Use a calibrated torque wrench
- Cap connectors and protect the assembly when not in use
- Have replacements available in the event they are needed



World Headquarters:

358 Hall Avenue, Wallingford, CT 06492 | Fax: 203-949-8423 Tel: 203-949-8400 , 1-800-867-2629 | International: 203-949-8503

Phase Stability while in motion



Never:

- · Force the cable beyond the recommended minimum bend radius
- Force two connectors. If any resistance is felt STOP and examine
- Mate 2.92mm to other than SMA or 3.5mm series
- · Mate connectors that have non-concentric contacts
- · Insert foreign or dirty objects into the interface

TMC Building 4, No. 318 Yuanshan Road, Xinzhuang Industrial Park, Shanghai, China 201108 |Tel: 86-21-5176-1209 | Fax: 86-21-64424098